






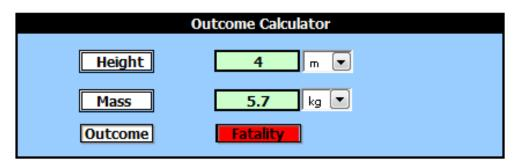
Location from which DO fell – 5m above deck



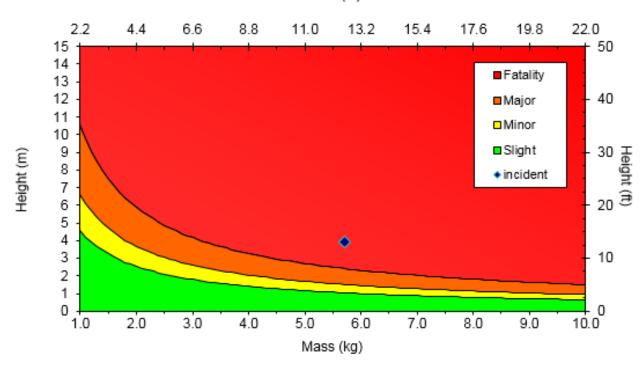












## Important information for Users

GRAPH FUNCTIONALITY: For full functionality, please <u>Enable Content</u> where prompted. For information, a single Macro is employed in this workbook to rescale the top Mass(lb) axis where applicable.

CALCULATOR ASSUMPTIONS: The Calculator assumes that full PPE is being worn and that the object is **blunt** (no sharp edges - outcome would be worse).

CALCULATOR ACCURACY: The DROPS Calculator is a <u>quide only</u> and is intended to give a general idea of the potential severity of a dropped object. A detailed and specific risk assessment will always deliver a more accurate calculation of potential severity.

KEY DESCRIPTION

FATALITY: Death resulting from an injury or trauma.

MAJOR: A Lost Time Incident (LTI). Non-fatal traumatic injury that causes any loss of time from work beyond the day or shift it occurred. Also referred to as Day Away From Work Case (DAFWC).

MINOR: A Recordable Incident. A Work-related injury that does not involve death, day(s) away from work, restricted work or job transfer, and where the employee receives medical treatment beyond first aid.

SLIGHT: A First Aid Case. Limited or no injury. Treatment may be limited to first